www.richardsonsuk.co.uk | Tel: 01642 242228

12" DEEP PARTS BINS WITH SLOPE SHELF DESIGN



Model 329-95

4 Opening Bin

- All welded, prime cold rolled steel
- Fully hemmed 1-1/8" bin fronts to hold labels and retain parts
- · Roll-formed sides for increased strength and stability
- Newly redesigned slope shelves
- Modular with most 12" deep bins and drawer cabinets; mounting holes are located in both the top and bottom
- · Optional doors, base and bin labels available
- Durable gray powder coat finish
- · Ships fully assembled

Model	Dim: WxDxH (In.)	No. Bins	Bin Dim: WxDxH (In.)	Ship Wt.	Carton Pk.
329-95	33-3/4 x 12 x 23-7/8	4	16-3/4 x 11-7/8 x 11-7/8	40 lbs.	1
FOR TY	Shine LIDS				





- · All welded, prime cold rolled steel • Fully hemmed 1-1/8" bin fronts
- to hold labels and retain parts Roll-formed sides for increased
- strength and stability Ribbed and hemmed dividers provide added strength
- Newly redesigned slope shelves
- Modular with most 12" deep bins and drawer cabinets; mounting holes are located in both the top and bottom
- Optional doors, base and bin labels available
- Durable gray powder coat finish
- · Ships fully assembled



Model 330-95

Model	Dim: WxDxH (In.)	No. Bins	Bin Dim: WxDxH (In.)	Ship Wt.	Carton Pk.
330-95	33-3/4 x 12 x 23-7/8	12	8 x 11-7/8 x 6-5/8	36 lbs.	1

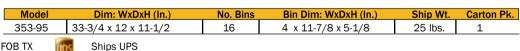
FOB TX



Ships UPS

16 Opening Bin

- All welded, prime cold rolled steel
- Fully hemmed 1-1/8" bin fronts to hold labels and retain parts
- · Roll-formed sides for increased strength and stability
- Ribbed and hemmed dividers provide added strength
- Newly redesigned slope shelves
- Modular with most 12" deep bins and drawer cabinets; mounting holes are located in both the top and bottom
- · Optional base and bin labels available
- Durable gray powder coat finish
- · Ships fully assembled









Ships UPS



Model 354-95

18 Opening Bin

- · All welded, prime cold rolled steel
- Fully hemmed 1-1/8" bin fronts to hold labels and retain parts
- · Roll-formed sides for increased strength and stability
- Ribbed and hemmed dividers provide added strength
- Newly redesigned slope shelves
- · Modular with most 12" deep bins and drawer cabinets; mounting holes are located in both the top and bottom
- Optional base and bin labels available
- · Durable gray powder coat finish
- · Ships fully assembled

Model	Dim: WxDxH (In.)	No. Bins	Bin Dim: WxDxH (In.)	Ship Wt.	Carton Pk.
354-95	33-3/4 x 12 x 19-1/4	18	5-3/8 x 11-7/8 x 6-3/8	38 lbs.	1

FOB TX





12" DEEP PARTS BINS WITH SLOPE SHELF DESIGN

20 Opening Bin

- · All welded, prime cold rolled steel
- Fully hemmed 1-1/8" bin fronts to hold labels and retain parts
- · Roll-formed sides for increased strength and stability
- · Ribbed and hemmed dividers provide added strength
- Newly redesigned slope shelves
- · Modular with most 12" deep bins and drawer cabinets: mounting holes are located in both the top and bottom
- · Optional doors, base and bin labels available
- Durable gray powder coat finish
- · Ships fully assembled



Model 351-95

351-95 33-3/4 v 12 v 42 20 8 v 11-7/8 v 8-1/2 55 lbe 1	Model	Dim: WxDxH (In.)	No. Bins	Bin Dim: WxDxH (In.)	Ship Wt.	Carton Pk.
331-33 33-3/4 x 12 x 42 20 3 x 11-1/3 x 3-1/2 33 103. 1	351-95	33-3/4 x 12 x 42	20	8 x 11-7/8 x 8-1/2	55 lbs.	1

FOB TX

24 Opening Bin

- · All welded, prime cold rolled steel
- Fully hemmed 1-1/8" bin fronts to hold labels and retain parts
- · Roll-formed sides for increased strength and stability
- Ribbed and hemmed dividers provide added strength
- · Newly redesigned slope shelves
- · Modular with most 12" deep bins and drawer cabinets; mounting holes are located in both the top and bottom
- · Optional doors, base and bin labels available
- · Durable gray powder coat finish
- · Ships fully assembled



Model	Dim: WxDxH (In.)	No. Bins	Bin Dim: WxDxH (In.)	Ship Wt.	Carton Pk.	
356-95	33-3/4 x 12 x 23-7/8	24	5-3/8 x 11-7/8 x 5-1/2	44 lbs.	1	
FOB TX	Ships UPS					Model 356-95



32 Opening Bin

- All welded, prime cold rolled steel
- Fully hemmed 1-1/8" bin fronts to hold labels and retain parts
- · Roll-formed sides for increased strength and stability
- Ribbed and hemmed dividers provide added strength
- Newly redesigned slope shelves
- · Modular with most 12" deep bins and drawer cabinets; mounting holes are located in both the top and bottom
- · Optional base and bin labels available
- · Durable gray powder coat finish
- · Ships fully assembled



Model 357-95

Model Ship Wt. Dim: WxDxH (In.) No. Bins Bin Dim: WxDxH (In.) Carton Pk. 357-95 33-3/4 x 12 x 19-1/4 4 x 11-7/8 x 4-1/2 41 lbs.

FOB TX



Ships UPS

- · All welded, prime cold rolled steel
- Fully hemmed 1-1/8" bin fronts to hold labels and retain parts
- · Roll-formed sides for increased strength and stability
- Newly redesigned slope shelves
- · Ribbed and hemmed dividers provide added strength
- · Optional bin labels available
- Durable gray powder coat finish
- · Ships fully assembled

Model	Dim: WxDxH (In.)	No. Bins	Bin Dim: WxDxH (In.)	Ship Wt.	Carton Pk.
358-95	17-7/8 x 12 x 42	36	4 x 11-7/8 x 4-1/2	50 lbs.	1







www.richardsonsuk.co.uk | Tel: 01642 242228

12" DEEP PARTS BINS WITH SLOPE SHELF DESIGN



Model 359-95

40 Opening Bin

- · All welded, prime cold rolled steel
- Fully hemmed 1-1/8" bin fronts to hold labels and retain parts
- Roll-formed sides for increased strength and stability
- Ribbed and hemmed dividers provide added strength
- Newly redesigned slope shelves
- Modular with most 12" deep bins and drawer cabinets; mounting holes are located in both the top and bottom
- Optional doors, base and bin labels available
- · Durable gray powder coat finish
- · Ships fully assembled

Model	Dim: WxDxH (In.)	No. Bins	Bin Dim: WxDxH (In.)	Ship Wt.	Carton Pk.
359-95	33-3/4 x 12 x 23-7/8	40	4 x 11-7/8 x 4-1/2	50 lbs.	1
EOD TV	Shine UDC				



Model 360-95

42 Opening Bin

- All welded, prime cold rolled steel
- Fully hemmed 1-1/8" bin fronts to hold labels and retain parts
- Roll-formed sides for increased strength and stability
- Ribbed and hemmed dividers provide added strength
- Newly redesigned slope shelves
- Modular with most 12" deep bins and drawer cabinets; mounting holes are located in both the top and bottom
- Optional doors, base and bin labels available
- · Durable gray powder coat finish
- · Ships fully assembled

Model	Dim: WxDxH (In.)	No. Bins	Bin Dim: WxDxH (In.)	Ship Wt.	Carton Pk.
360-95	33-3/4 x 12 x 42	42	5-3/8 x 11-7/8 x 5-1/2	71 lbs.	1
FOB TX					

56 Opening Bin



- Fully hemmed 1-1/8" bin fronts to hold labels and retain parts
- Roll-formed sides for increased strength and stability
- Ribbed and hemmed dividers provide added strength
- Newly redesigned slope shelves
- Modular with most 12" deep bins and drawer cabinets; mounting holes are located in both the top and bottom
- Optional doors, base and bin labels
- · Durable gray powder coat finish
- Ships fully assembled

MARKET

Model 361-95

Model	Dim: WxDxH (In.)	No. Bins	Bin Dim: WxDxH (In.)	Ship Wt.	Carton Pk.
361-95	33-3/4 x 12 x 42	56	4-7/8 x 11-7/8 x 5-1/8	75 lbs.	1
FOB TX					

72 Opening Bin

- All welded, prime cold rolled steel
- Fully hemmed 1-1/8" bin fronts to hold labels and retain parts
- Roll-formed sides for increased strength and stability
- Ribbed and hemmed dividers provide added strength
- Newly redesigned slope shelves
- Modular with most 12" deep bins and drawer cabinets; mounting holes are located in both the top and bottom
- Optional doors, base and bin labels available
- · Durable gray powder coat finish
- Ships fully assembled



Model 363-95

Model	Dim: WxDxH (In.)	No. Bins	Bin Dim: WxDxH (In.)	Ship Wt.	Carton Pk.
363-95	33-3/4 x 12 x 42	72	4 x 11-7/8 x 4-1/2	80 lbs.	1
EOD TV					

FOB TX

9" DEEP PARTS BINS

32 Opening Bin

- All welded, prime cold rolled steel
- Fully hemmed 1-1/8" bin fronts to hold labels and retain parts
- · Roll-formed sides for increased strength and stability
- Modular with all other 9" deep bins
- · Mounting holes are located in both the top and bottom
- Optional base and bin labels available
- · Durable gray powder coat finish
- · Ships fully assembled



Model 344-95

Model	Dim: WxDxH (In.)	No. Bins	Bin Dim: WxDxH (In.)	Ship Wt.	Carton Pk
344-95	33-3/4 x 8-1/2 x 19-1/4	32	4 x 8-3/8 x 4-1/2	35 lbs.	1
FOB TX	Ships UPS				

40 Opening Bin

- All welded, prime cold rolled steel
- Fully hemmed 1-1/8" bin fronts to hold labels and retain parts
- · Roll-formed sides for increased strength and stability
- Modular with all other 9" deep bins
- · Mounting holes are located in both the top and bottom
- · Optional doors, base and bin labels available
- · Durable gray powder coat finish
- Ships fully assembled



Model 349-95

Model	Dim: WxDxH (In.)	No. Bins	Bin Dim: WxDxH (In.)	Ship Wt.	Carton Pk.
349-95	33-3/4 x 8-1/2 x 22-1/4	40	4 x 8-3/8 x 4-1/2	40 lbs.	1
	_				

FOB TX



Ships UPS

72 Opening Bin (2 piece)

- All welded, prime cold rolled steel
- Fully hemmed 1-1/8" bin fronts to hold labels and retain parts
- · Roll-formed sides for increased strength and stability
- Modular with all other 9" deep bins
- · Mounting holes are located in both the top and bottom
- · Optional base and bin labels available
- Durable gray powder coat finish
- · Ships fully assembled

Model	Dim: WxDxH (In.)	No. Bins	Bin Dim: WxDxH (In.)	Ship Wt.	Cartons
348-95	33-3/4 x 8-1/2 x 42	72	4 x 8-3/8 x 4-1/2	75 lbs.	2

FOB TX




Ships UPS



72 Opening Bin

- All welded, prime cold rolled steel
- Fully hemmed 1-1/8" bin fronts to hold labels and retain parts
- · Roll-formed sides for increased strength and stability
- Modular with all other 9" deep bins
- · Mounting holes are located in both the top and bottom
- · Optional doors, base and bin labels available
- Durable gray powder coat finish
- · Ships fully assembled

Model	Dim: WxDxH (In.)	No. Bins	Bin Dim: WxDxH (In.)	Ship Wt.	Carton Pk.
350-95	33-3/4 x 8-1/2 x 42	72	4 x 8-3/8 x 4-1/2	70 lbs.	1





Model 350-95

www.richardsonsuk.co.uk | Tel: 01642 242228 **ACCESSORIES**

FOR 9" & 12" DEEP PARTS BINS



Hinged Door Sets

- · Prime cold rolled steel
- Allows secure storage of parts
- Helps keep contents free from dust and dirt
- Full length piano hinges eliminate sagging
- Padlock hasp included (padlock not provided)
- . Ship separately and attach easily to bins using sheet metal screws or pop rivets (fasteners not provided)
- · Durable gray powder coat finish

Model	Dim: WxDxH (In.)	Fits Models	Ship Wt.	Carton
365-95	33-3/4 x 42	348, 350, 351, 360, 361, 363	18 lbs.	1 set
366-95	33-3/4 x 23-7/8	329, 330, 356, 359,396 397, 398, 399	11 lbs.	1 set

Model 365-95



Ships UPS

Bin Bases

FOB TX

- Prime cold rolled steel
- Fits all 12" & 9" x 33-3/4" Parts Bins
- Raises bins 5-3/4" above the floor
- Legs attach easily using fasteners provided
- · Durable gray powder coat finish



Model	Dim: WxDxH (In.)	Fits Models	Ship Wt.	Carton
364-95	33-3/4 x 12-1/4 x 5 -3/4	329, 330, 351, 353, 354, 356, 357,	13 lbs.	1
		359, 360, 361, 363, 396, 397, 398,		
		399		
382-95	33-3/4 x 9 x 5-3/4	344, 349, 350	11 lbs.	1

FOB CT



Ships UPS

Pressure Sensitive Labels for Bins

- · Efficient way to label bins
- Peel and stick; easy to apply
- Can be wiped clean
- Different colors designate different fastener types

Model	Description	Pages/Set	Color
373-D705	USS Cap Screw Sets	6	yellow
375-D706	SAE Cap Screw Sets	6	yellow
371-D806	Metric Cap Screw Sets	9	white
369-D697	Stainless Steel	4	silver

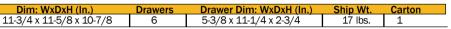
Model 373-D705

FOB CT

CABINETS WITH 2 3/4" HIGH DRAWERS

6 Drawer Cabinet (Vertical)

- Prime cold rolled steel construction
- High density drawer cabinet: stores large quantities of small parts
- Drawers feature interlocking design for superior strength
- · Drawers have full width handles and easy glide runners
- · Each drawer includes 2 easy to label dividers, which are adjustable on 1" centers
- · Cabinets can be stacked using mounting holes
- · Durable gray powder coat finish
- · Ships fully assembled





Model 001-95

FOB CT

001-95



Ships UPS

6 Drawer Cabinet

- Prime cold rolled steel construction
- · High density drawer cabinet; stores large quantities of small parts
- · Drawers feature interlocking design for superior strength
- · Drawers have full width handles and easy glide runners
- · Each drawer includes 2 easy to label dividers

- Dividers are adjustable on 1" centers
- · Cabinets can be stacked using mounting holes
- Modular with other 33-3/4"W x 11-5/8"D drawer cabinets and bins
- · Optional base available
- · Durable gray powder coat finish
- Ships fully assembled



Model 002-95

Model	Dim: WxDxH (In.)	Drawers	Drawer Dim: WxDxH (In.)	Ship Wt.	Carton
002-95	33-3/4 x 11-5/8 x 4	6	5-3/8 x 11-1/4 x 2-3/4	18 lbs.	1
FOB CT	Ships UPS				

8 Drawer Cabinet

- · Prime cold rolled steel construction
- · High density drawer cabinet; easy to store large quantities of small parts
- · Drawers feature interlocking design for superior strength
- · Drawers have full width handles and easy glide runners
- Each drawer includes 2 easy to label dividers, which are adjustable on 1" centers
- · Cabinets can be stacked using mounting holes
- · Durable gray powder coat finish
- Ships fully assembled



Model 003-95

Model	Dim: WxDxH (In.)	Drawers	Drawer Dim: WxDxH (In.)	Ship Wt.	Carton
003-95	22-3/4 x 11-5/8 x 7-3/8	8	5-3/8 x 11-1/4 x 2-3/4	23 lbs.	1

FOB CT Ships UPS

9 Drawer Cabinet (Vertical)

- · Prime cold rolled steel construction
- High density drawer cabinet; easy to store large quantities of small parts
- Drawers feature interlocking design for superior strength
- · Drawers have full width handles and easy glide runners
- · Each drawer includes 2 easy to label dividers, which are adjustable on 1" centers
- Cabinets can be stacked using mounting holes
- · Durable gray powder coat finish
- Ships fully assembled

Model	Dim: WxDxH (In.)	Drawers	Drawer Dim: WxDxH (In.)	Ship Wt.	Carton
004-95	17-1/4 x 11-5/8 x 10-7/8	9	5-3/8 x 11-1/4 x 2-3/4	28 lbs.	1





Ships UPS





www.richardsonsuk.co.uk | Tel: 01642 242228 **DRAWER CABINETS**

CABINETS WITH 2 3/4" HIGH DRAWERS



12 Drawer Cabinet

- Prime cold rolled steel construction
- High density drawer cabinet: easy to store large quantities of small parts
- Drawers feature interlocking design for superior strength
- · Drawers have full width handles and easy glide runners
- · Each drawer includes 2 easy to label dividers

- Dividers are adjustable on 1" centers
- Cabinets can be stacked using mounting holes
- Modular with other 33-3/4" wide drawer cabinets and bins
- · Optional base available
- Durable gray powder coat finish
- · Ships fully assembled

Model 013-95

Model	Dim: WxDxH (In.)	Drawers	Drawer Dim: WxDxH (In.)	Ship Wt.	Carton	
013-95	33-3/4 x 11-5/8 x 7-3/8	12	5-3/8 x 11-1/4 x 2-3/4	34 lbs.	1	






Ships UPS

18 Drawer Cabinet

- Prime cold rolled steel construction
- · High density drawer cabinet; easy to store large quantities of small parts awers feature interlocking design for perior strength awers have full width handles and
 - sy glide runners ich drawer includes 2 easy to label /iders
- Dividers are adjustable on 1" centers
- · Cabinets can be stacked using mounting holes
- Modular with other 33-3/4" wide drawer cabinets and bins
- Optional base available
- Durable gray powder coat finish
- · Ships fully assembled

Model 005-95





Model 006-95

18 Drawer Cabinet (Vertical)

- · Prime cold rolled steel construction
- High density drawer cabinet; easy to store large quantities of small parts
- Drawers feature interlocking design for superior strength
- · Drawers have full width handles and easy glide runners
- · Each drawer includes 2 easy to label dividers, which are adjustable on 1" centers
- · Cabinets can be stacked using mounting holes
- Durable gray powder coat finish
- Ships fully assembled

Model	Dim: WxDxH (In.)	Drawers	Drawer Dim: WxDxH (In.)	Ship Wt.	Carton
006-95	17-1/4 x 11-5/8 x 21-1/4	18	5-3/8 x 11-1/4 x 2-3/4	50 lbs.	1
FOB CT	Ships UPS				

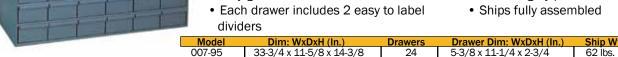


Ships UPS

24 Drawer Cabinet

- · Prime cold rolled steel construction
- High density drawer cabinet; easy to store large quantities of small parts
- · Drawers feature interlocking design for superior strength
- · Drawers have full width handles and easy glide runners
- · Dividers are adjustable on 1" centers
- Cabinets can be stacked using mounting holes
- Modular with other 33-3/4" wide drawer cabinets and bins
- · Optional base available
- Durable gray powder coat finish

Carton





FOB CT

www.richardsonsuk.co.uk | Tel: 01642 242228 **DRAWER CABINETS**

CABINETS WITH 2 3/4" HIGH DRAWERS

30 Drawer Cabinet

- Prime cold rolled steel construction.
- · High density drawer cabinet; easy to store large quantities of small parts
- · Drawers feature interlocking design for superior strength
- · Drawers have full width handles and easy glide runners
- · Each drawer includes 2 easy to label dividers

- Dividers are adjustable on 1" centers
- · Cabinets can be stacked using mounting holes
- Modular with other 33-3/4" wide drawer cabinets and bins
- Optional base available
- Durable gray powder coat finish
- · Ships fully assembled



Model 014-95

Model	Dim: WxDxH (In.)	Drawers	Drawer Dim: WxDxH (In.)	Ship Wt.	Carton
014-95	33-3/4 x 11-5/8 x 17-3/4	30	5-3/8 x 11-1/4 x 2-3/4	72 lbs.	1

FOB CT

DRAWER CABINETS

CABINETS WITH 3 1/2" HIGH DRAWERS

18 Drawer Cabinet

- Prime cold rolled steel construction
- · High density drawer cabinet; easy to store large quantities of small parts
- · Drawers feature interlocking design for superior strength
- · Drawers have full width handles and easy glide runners
- · Each drawer includes 2 easy to label dividers

- Dividers are adjustable on 1" centers
- · Cabinets can be stacked using mounting holes
- Modular with other 33-3/4" wide drawer cabinets and bins
- · Durable gray powder coat finish
- · Ships fully assembled



Model 030-95

Model	Dim: WxDxH (In.)	Drawers	Drawer Dim: WxDxH (In.)	Ship Wt.	Carton
030-95	33-3/4 x 11-3/4 x 12-7/8	18	5-3/8 x 11-1/4 x 3-1/2	54 lbs.	1

FOB CT



Ships UPS

24 Drawer Cabinet

- Prime cold rolled steel construction
- · High density drawer cabinet; easy to store large quantities of small parts
- · Drawers feature interlocking design for superior strength
- · Drawers have full width handles and easy glide runners
- · Each drawer includes 2 easy to label dividers

- · Dividers are adjustable on 1" centers
- · Cabinets can be stacked using mounting holes
- Modular with other 33-3/4" wide drawer cabinets and bins
- · Durable gray powder coat finish
- · Ships fully assembled



Model 031-95

Model	Dim: WxDxH (In.)	Drawers	Drawer Dim: WxDxH (In.)	Ship Wt.	Carton
031-95	33-3/4 x 11-3/4 x 17	24	5-3/8 x 11-1/4 x 3-1/2	71 lbs.	1

www.richardsonsuk.co.uk | Tel: 01642 242228 **DRAWER CABINETS**

DRAWER CABINETS WITH 3 1/2" HIGH DRAWERS



Model 034-95

30 Drawer Cabinet

- Prime cold rolled steel construction
- High density drawer cabinet; easy to store large quantities of small parts
- · Drawers feature interlocking design for superior strength
- · Drawers have full width handles and easy glide runners
- · Each drawer includes 2 easy to label dividers

- Dividers are adjustable on 1" centers
- · Cabinets can be stacked using mounting holes
- Modular with other 33-3/4" wide drawer cabinets and bins
- Optional base available
- · Durable gray powder coat finish
- · Ships fully assembled

Model	Dim: WxDxH (In.)	Drawers	Drawer Dim: WxDxH (In.)	Ship Wt.	Carton
034-95	33-3/4 x 11-3/4 x 21-1/8	30	5-3/8 x 11-1/4 x 3-1/2	87 lbs.	1
FOB CT					



Model 032-95

18 Drawer Cabinet (17 1/4" Deep)

- Prime cold rolled steel construction
- High density drawer cabinet: easy to store large quantities of small parts
- · Drawers feature interlocking design for superior strength
- · Drawers have full width handles and easy glide runners
- Each drawer includes 2 easy to label dividers

- Dividers are adjustable on 1" centers
- · Cabinets can be stacked using mounting holes
- Modular with other 33-3/4" x 17-1/4" drawer cabinets and bins
- Optional base available
- · Durable gray powder coat finish
- · Ships fully assembled

Model	Dim: WxDxH (In.)	Drawers	Drawer Dim: WxDxH (In.)	Ship Wt.	Carton
032-95	33-3/4 x 17-1/4 x 12-7/8	18	5-3/8 x 17 x 3-1/2	75 lbs.	1
FOR CT		_	•		•

Model 033-95

24 Drawer Cabinet (17 1/4" Deep)

- Prime cold rolled steel construction
- · High density drawer cabinet; easy to store large quantities of small parts
- · Drawers feature interlocking design for superior strength
- · Drawers have full width handles and easy glide runners
- Each drawer includes 2 easy to label dividers

- Dividers are adjustable on 1" centers
- · Cabinets can be stacked using mounting holes
- Modular with other 33-3/4" x 17-1/4" drawer cabinets and bins
- Optional base available
- Durable gray powder coat finish
- · Ships fully assembled

Model	Dim: WxDxH (In.)	Drawers	Drawer Dim: WxDxH (In.)	Ship Wt.	Carton
033-95	33-3/4 x 17-1/4 x 17	24	5-3/8 x 17 x 3-1/2	96 lbs.	1
					•

FOB CT

Model 035-95

30 Drawer Cabinet (17 1/4" Deep)

- · Prime cold rolled steel construction
- · High density drawer cabinet; easy to store large quantities of small parts
- · Drawers feature interlocking design for superior strength
- · Drawers have full width handles and easy glide runners
- · Each drawer includes 2 easy to label dividers

- Dividers are adjustable on 1" centers
- · Cabinets can be stacked using mounting holes
- Modular with other 33-3/4" x 17-1/4" drawer cabinets and bins
- · Optional base available
- · Durable gray powder coat finish
- · Ships fully assembled

Model	Dim: WxDxH (In.)	Drawers	Drawer Dim: WxDxH (In.)	Ship Wt.	Carton
035-95	33-3/4 x 17-1/4 x 21-1/8	30	5-3/8 x 17 x 3-1/2	118 lbs.	1